Administration

CSCI567 Machine Learning (Spring 2025)

Haipeng Luo

University of Southern California

Feb 21, 2025

HW2 is due on Feb 27th and will be graded before Quiz 1 (Mar 7th).

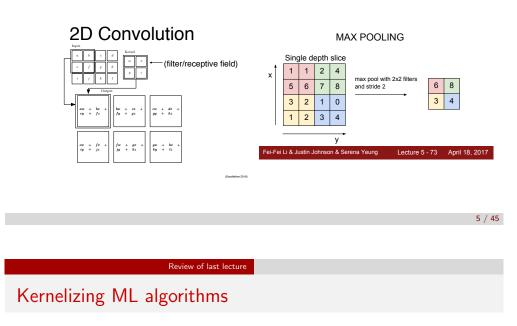
	1 / 45
	Review of last lecture
Outline	Outline
1 Review of last lecture	Review of last lecture
Support vector machines (primal formulation)	2 Support vector machines (primal formulation)
3 A detour of Lagrangian duality	3 A detour of Lagrangian duality
Support vector machines (dual formulation)	4 Support vector machines (dual formulation)
5 A bit about Quiz One	5 A bit about Quiz One

Review of last lecture

Convolutional Neural Nets

Typical architecture for CNNs:

$$\mathsf{Input} \to [\mathsf{[Conv} \to \mathsf{ReLU}]^*\mathsf{N} \to \mathsf{Pool?}]^*\mathsf{M} \to [\mathsf{FC} \to \mathsf{ReLU}]^*\mathsf{Q} \to \mathsf{FC}$$



Feasible as long as only inner products are required:

• regularized linear regression (dual formulation)

 $\boldsymbol{\phi}(\boldsymbol{x})^{\mathrm{T}} \boldsymbol{w}^{*} = \boldsymbol{\phi}(\boldsymbol{x})^{\mathrm{T}} \boldsymbol{\Phi}^{\mathrm{T}} (\boldsymbol{K} + \lambda \boldsymbol{I})^{-1} \boldsymbol{y}$ ($\boldsymbol{K} = \boldsymbol{\Phi} \boldsymbol{\Phi}^{\mathrm{T}}$ is kernel matrix)

 $\bullet\,$ nearest neighbor, Perceptron, logistic regression, SVM, \ldots

Kernel functions

Definition: a function $k : \mathbb{R}^{D} \times \mathbb{R}^{D} \to \mathbb{R}$ is called a *kernel function* if there exists a function $\phi : \mathbb{R}^{D} \to \mathbb{R}^{M}$ so that for any $x, x' \in \mathbb{R}^{D}$,

$$k(\boldsymbol{x}, \boldsymbol{x}') = \boldsymbol{\phi}(\boldsymbol{x})^{\mathrm{T}} \boldsymbol{\phi}(\boldsymbol{x}')$$

Examples we have seen

$$\begin{aligned} k(\boldsymbol{x}, \boldsymbol{x}') &= (\boldsymbol{x}^{\mathrm{T}} \boldsymbol{x}')^{2} \\ k(\boldsymbol{x}, \boldsymbol{x}') &= \sum_{d=1}^{\mathrm{D}} \frac{\sin(2\pi(x_{d} - x'_{d}))}{x_{d} - x'_{d}} \\ k(\boldsymbol{x}, \boldsymbol{x}') &= (\boldsymbol{x}^{\mathrm{T}} \boldsymbol{x}' + c)^{d} \\ k(\boldsymbol{x}, \boldsymbol{x}') &= e^{-\frac{\|\boldsymbol{x} - \boldsymbol{x}'\|_{2}^{2}}{2\sigma^{2}}} \end{aligned}$$
(polynomial definition of the second second

(polynomial kernel)

(Gaussian/RBF kernel)

Support vector machines (primal formulation)

1 Review of last lecture

2 Support vector machines (primal formulation)

- 3 A detour of Lagrangian duality
- 4 Support vector machines (dual formulation)
- 5 A bit about Quiz One

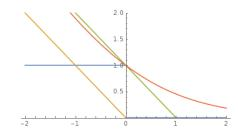
Support vector machines (SVM)

Primal formulation

In one sentence: linear model with L2 regularized hinge loss. Recall

- most commonly used classification algorithms before deep learning
- works well with the kernel trick
- strong theoretical guarantees

We focus on **binary classification** here.



- perceptron loss $\ell_{perceptron}(z) = \max\{0, -z\} \rightarrow \text{Perceptron}$
- logistic loss $\ell_{\text{logistic}}(z) = \log(1 + \exp(-z)) \rightarrow \text{logistic regression}$
- hinge loss $\ell_{hinge}(z) = \max\{0, 1-z\} \rightarrow SVM$

9 / 45

Support vector machines (primal formulation)

Primal formulation

For a linear model (\boldsymbol{w}, b) , this means

$$\min_{\boldsymbol{w}, b} \sum_{n} \max\left\{0, 1 - y_n(\boldsymbol{w}^{\mathrm{T}} \boldsymbol{\phi}(\boldsymbol{x}_n) + b)\right\} + \frac{\lambda}{2} \|\boldsymbol{w}\|_2^2$$

• recall $y_n \in \{-1, +1\}$

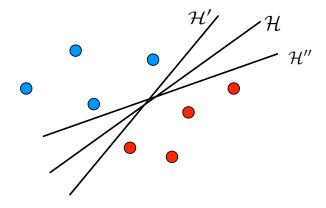
- a nonlinear mapping ϕ is applied
- the bias/intercept term b is used explicitly (think about why after this lecture)

So why L2 regularized hinge loss?

Support vector machines (primal formulation)

Geometric motivation: separable case

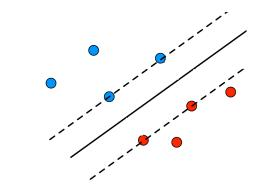
When data is **linearly separable**, there are *infinitely many hyperplanes* with zero training error:



So which one should we choose?

Intuition

The further away from data points the better.



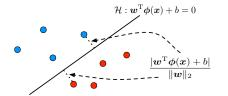
How to formalize this intuition?

Support vector machines (primal formulation)

Maximizing margin

Margin: the *smallest* distance from all training points to the hyperplane

MARGIN OF
$$(\boldsymbol{w}, b) = \min_{n} \frac{y_n(\boldsymbol{w}^{\mathrm{T}} \boldsymbol{\phi}(\boldsymbol{x}_n) + b)}{\|\boldsymbol{w}\|_2}$$



The intuition "the further away the better" translates to solving

 $\max_{\boldsymbol{w},b} \quad \min_{n} \frac{y_n(\boldsymbol{w}^{\mathrm{T}}\boldsymbol{\phi}(\boldsymbol{x}_n) + b)}{\|\boldsymbol{w}\|_2} = \max_{\boldsymbol{w},b} \frac{1}{\|\boldsymbol{w}\|_2} \min_{n} y_n(\boldsymbol{w}^{\mathrm{T}}\boldsymbol{\phi}(\boldsymbol{x}_n) + b)$

Distance to hyperplane

What is the **distance** from a point x to a hyperplane $\{x : w^{T}x + b = 0\}$?

Assume the projection is $oldsymbol{x} - \ell rac{oldsymbol{w}}{\|oldsymbol{w}\|_2}$, then

$$0 = \boldsymbol{w}^{\mathrm{T}} \left(\boldsymbol{x} - \ell \frac{\boldsymbol{w}}{\|\boldsymbol{w}\|_{2}} \right) + b = \boldsymbol{w}^{\mathrm{T}} \boldsymbol{x} - \ell \|\boldsymbol{w}\| + b$$

and thus $\ell = rac{oldsymbol{w}^{\mathrm{T}}oldsymbol{x}+b}{\|oldsymbol{w}\|_2}.$

Therefore the distance is

$$\frac{|\boldsymbol{w}^{\mathrm{T}}\boldsymbol{x}+b|}{\|\boldsymbol{w}\|_2}$$

For a hyperplane that correctly classifies $({m x},y)$, the distance becomes

 $\frac{y(\boldsymbol{w}^{\mathrm{T}}\boldsymbol{x}+b)}{\|\boldsymbol{w}\|_2}$

14 / 45

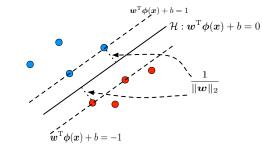
Support vector machines (primal formulation)

Rescaling

Note: rescaling (w, b) does not change the hyperplane at all.

We can thus always scale (\boldsymbol{w},b) s.t. $\min_n y_n(\boldsymbol{w}^{\mathrm{T}}\boldsymbol{\phi}(\boldsymbol{x}_n)+b)=1$

The margin then becomes MARGIN OF (\boldsymbol{w}, b) $= \frac{1}{\|\boldsymbol{w}\|_2} \min_n y_n(\boldsymbol{w}^{\mathrm{T}} \boldsymbol{\phi}(\boldsymbol{x}_n) + b) \bullet$ $= \frac{1}{\|\boldsymbol{w}\|_2}$



Support vector machines (primal formulation)

Summary for separable data

For a separable training set, we aim to solve

$$\max_{\boldsymbol{w}, b} \frac{1}{\|\boldsymbol{w}\|_2} \quad \text{ s.t. } \quad \min_n y_n(\boldsymbol{w}^{\mathrm{T}} \boldsymbol{\phi}(\boldsymbol{x}_n) + b) = 1$$

This is equivalent to

$$\begin{split} \min_{\boldsymbol{w}, b} & \frac{1}{2} \| \boldsymbol{w} \|_2^2 \\ \text{s.t.} & y_n(\boldsymbol{w}^{\mathrm{T}} \boldsymbol{\phi}(\boldsymbol{x}_n) + b) \geq 1, \ \forall \ n \end{split}$$

SVM is thus also called *max-margin* classifier. The constraints above are called *hard-margin* constraints.

General non-separable case

If data is not linearly separable, the previous constraint

$$y_n(\boldsymbol{w}^{\mathrm{T}}\boldsymbol{\phi}(\boldsymbol{x}_n)+b) \geq 1, \ \forall \ n$$

is obviously not feasible.

To deal with this issue, we relax them to **soft-margin** constraints:

$$y_n(\boldsymbol{w}^{\mathrm{T}}\boldsymbol{\phi}(\boldsymbol{x}_n)+b) \geq 1-\xi_n, \ \forall \ n$$

where we introduce slack variables $\xi_n \ge 0$.

Support vector machines (primal formulation)

SVM Primal formulation

We want ξ_n to be as small as possible too. The objective becomes

$$egin{aligned} \min_{oldsymbol{w},b,\{oldsymbol{\xi}_n\}} & rac{1}{2} \|oldsymbol{w}\|_2^2 + oldsymbol{C} \sum_n oldsymbol{\xi}_n \ ext{s.t.} & y_n(oldsymbol{w}^{ ext{T}} oldsymbol{\phi}(oldsymbol{x}_n) + b) \geq 1 - oldsymbol{\xi}_n, & orall \ oldsymbol{\xi}_n \geq 0, & orall n \end{aligned}$$

where C is a hyperparameter to balance the two goals.

Support vector machines (primal formulation)

Equivalent form

Formulation

$$\begin{split} \min_{\boldsymbol{w}, b, \{\xi_n\}} & C\sum_n \xi_n + \frac{1}{2} \|\boldsymbol{w}\|_2^2 \\ \text{s.t.} & 1 - y_n(\boldsymbol{w}^{\mathrm{T}} \boldsymbol{\phi}(\boldsymbol{x}_n) + b) \leq \xi_n, \quad \forall \ n \\ & \xi_n \geq 0, \quad \forall \ n \end{split}$$

is equivalent to

$$\min_{\boldsymbol{w}, b, \{\xi_n\}} \quad C \sum_n \xi_n + \frac{1}{2} \|\boldsymbol{w}\|_2^2$$

s.t.
$$\max\left\{0, 1 - y_n(\boldsymbol{w}^{\mathrm{T}} \boldsymbol{\phi}(\boldsymbol{x}_n) + b)\right\} = \xi_n, \quad \forall \ n$$

17 / 45

Equivalent form

$$\begin{array}{ll} \min_{\boldsymbol{w}, b, \{\xi_n\}} & C\sum_n \xi_n + \frac{1}{2} \|\boldsymbol{w}\|_2^2 \\ \text{s.t.} & \max\left\{0, 1 - y_n(\boldsymbol{w}^{\mathrm{T}} \boldsymbol{\phi}(\boldsymbol{x}_n) + b)\right\} = \xi_n, \quad \forall \end{array}$$

n

is equivalent to

$$\min_{\boldsymbol{w}, b} C \sum_{n} \max \left\{ 0, 1 - y_n(\boldsymbol{w}^{\mathrm{T}} \boldsymbol{\phi}(\boldsymbol{x}_n) + b) \right\} + \frac{1}{2} \|\boldsymbol{w}\|_2^2$$

and

$$\min_{\boldsymbol{w}, b} \sum_{n} \max\left\{0, 1 - y_n(\boldsymbol{w}^{\mathrm{T}} \boldsymbol{\phi}(\boldsymbol{x}_n) + b)\right\} + \frac{\lambda}{2} \|\boldsymbol{w}\|_2^2$$

with $\lambda = 1/C$. This is exactly minimizing L2 regularized hinge loss!

	A detour of Lagrangian duality	
Outline		

- 1 Review of last lecture
- 2 Support vector machines (primal formulation)
- 3 A detour of Lagrangian duality
- 4 Support vector machines (dual formulation)
- 5 A bit about Quiz One

Optimization

$$\begin{split} \min_{\boldsymbol{w}, b, \{\xi_n\}} & C \sum_n \xi_n + \frac{1}{2} \|\boldsymbol{w}\|_2^2 \\ \text{s.t.} & 1 - y_n(\boldsymbol{w}^{\mathrm{T}} \boldsymbol{\phi}(\boldsymbol{x}_n) + b) \leq \xi_n, \quad \forall \ n \\ & \xi_n \geq 0, \quad \forall \ n \end{split}$$

- It is a convex (quadratic in fact) problem
- thus can apply any convex optimization algorithms, e.g. SGD
- there are more specialized and efficient algorithms
- but usually we apply kernel trick, which requires solving the *dual problem*

A detour of Lagrangian duality

Lagrangian duality

Extremely important and powerful tool in analyzing optimizations

We will introduce basic concepts and derive the KKT conditions

- the derivation is not required for this course
- but the application of KKT conditions is required

Applying it to SVM reveals an important aspect of the algorithm

21 / 45

A detour of Lagrangian duality

Primal problem

Suppose we want to solve

$$\min_{\boldsymbol{w}} F(\boldsymbol{w}) \quad \text{ s.t. } h_j(\boldsymbol{w}) \leq 0 \quad \forall \ j \in [\mathsf{J}]$$

where functions h_1, \ldots, h_J define J constraints.

SVM primal formulation is clearly of this form with J = 2N constraints:

$$F(\boldsymbol{w}, b, \{\xi_n\}) = C \sum_n \xi_n + \frac{1}{2} \|\boldsymbol{w}\|_2^2$$
$$h_n(\boldsymbol{w}, b, \{\xi_n\}) = 1 - y_n(\boldsymbol{w}^{\mathrm{T}} \boldsymbol{\phi}(\boldsymbol{x}_n) + b) - \xi_n \quad \forall \ n \in [\mathsf{N}]$$
$$h_{\mathsf{N}+n}(\boldsymbol{w}, b, \{\xi_n\}) = -\xi_n \quad \forall \ n \in [\mathsf{N}]$$

Lagrangian

The Lagrangian of the previous problem is defined as:

$$L(\boldsymbol{w}, \{\lambda_j\}) = F(\boldsymbol{w}) + \sum_{j=1}^{\mathsf{J}} \lambda_j h_j(\boldsymbol{w})$$

where $\lambda_1, \ldots, \lambda_J \ge 0$ are called Lagrange multipliers.

Note that

$$\max_{\{\lambda_j\} \ge 0} L(\boldsymbol{w}, \{\lambda_j\}) = \begin{cases} F(\boldsymbol{w}) & \text{if } h_j(\boldsymbol{w}) \le 0 \quad \forall \ j \in [\mathsf{J}] \\ +\infty & \text{else} \end{cases}$$

and thus,

$$\min_{\boldsymbol{w}} \max_{\{\lambda_j\} \geq 0} L\left(\boldsymbol{w}, \{\lambda_j\}\right) \iff \min_{\boldsymbol{w}} F(\boldsymbol{w}) \text{ s.t. } h_j(\boldsymbol{w}) \leq 0 \quad \forall \ j \in [\mathsf{J}]$$

A detour of Lagrangian duality
Duality
Strong d

We define the **dual problem** by swapping the min and max:

$$\max_{\{\lambda_j\}\geq 0}\min_{\boldsymbol{w}} L\left(\boldsymbol{w}, \{\lambda_j\}\right)$$

How are the primal and dual connected? Let w^* and $\{\lambda_j^*\}$ be the primal and dual solutions respectively, then

$$\max_{\{\lambda_j\}\geq 0} \min_{\boldsymbol{w}} L\left(\boldsymbol{w}, \{\lambda_j\}\right) = \min_{\boldsymbol{w}} L\left(\boldsymbol{w}, \{\lambda_j^*\}\right) \leq L\left(\boldsymbol{w}^*, \{\lambda_j^*\}\right)$$
$$\leq \max_{\{\lambda_j\}\geq 0} L\left(\boldsymbol{w}^*, \{\lambda_j\}\right) = \min_{\boldsymbol{w}} \max_{\{\lambda_j\}\geq 0} L\left(\boldsymbol{w}, \{\lambda_j\}\right)$$

This is called "weak duality".

A detour of Lagrangian duality Strong duality

When F, h_1, \ldots, h_J are convex, under some mild conditions:

$$\min_{\boldsymbol{w}} \max_{\{\lambda_j\} \ge 0} L\left(\boldsymbol{w}, \{\lambda_j\}\right) = \max_{\{\lambda_j\} \ge 0} \min_{\boldsymbol{w}} L\left(\boldsymbol{w}, \{\lambda_j\}\right)$$

This is called "strong duality".

25 / 45

Deriving the Karush-Kuhn-Tucker (KKT) conditions

Observe that if strong duality holds:

$$F(\boldsymbol{w}^*) = \min_{\boldsymbol{w}} \max_{\{\lambda_j\} \ge 0} L(\boldsymbol{w}, \{\lambda_j\}) = \max_{\{\lambda_j\} \ge 0} \min_{\boldsymbol{w}} L(\boldsymbol{w}, \{\lambda_j\})$$
$$= \min_{\boldsymbol{w}} L(\boldsymbol{w}, \{\lambda_j^*\}) \le L(\boldsymbol{w}^*, \{\lambda_j^*\}) = F(\boldsymbol{w}^*) + \sum_{j=1}^{\mathsf{J}} \lambda_j^* h_j(\boldsymbol{w}^*) \le F(\boldsymbol{w}^*)$$

Implications:

- all inequalities above have to be equalities!
- last equality implies $\lambda_j^*h_j({m w}^*)=0$ for all $j\in [{\sf J}]$
- equality min_w L(w, {λ_j^{*}}) = L(w^{*}, {λ_j^{*}}) implies w^{*} is a minimizer of L(w, {λ_j^{*}}) and thus has zero gradient:

$$\nabla_{\boldsymbol{w}} L(\boldsymbol{w}^*, \{\lambda_j^*\}) = \nabla F(\boldsymbol{w}^*) + \sum_{j=1}^{\mathsf{J}} \lambda_j^* \nabla h_j(\boldsymbol{w}^*) = \mathbf{0}$$

The Karush-Kuhn-Tucker (KKT) conditions

If w^* and $\{\lambda_j^*\}$ are the primal and dual solution respectively, then: Stationarity:

$$\nabla_{\boldsymbol{w}} L\left(\boldsymbol{w}^*, \{\lambda_j^*\}\right) = \nabla F(\boldsymbol{w}^*) + \sum_{j=1}^{\mathsf{J}} \lambda_j^* \nabla h_j(\boldsymbol{w}^*) = \mathbf{0}$$

Complementary slackness:

$$\lambda_j^*h_j(\boldsymbol{w}^*) = 0 \quad \text{for all } j \in [\mathsf{J}]$$

Feasibility:

$$h_j({oldsymbol w}^*) \leq 0$$
 and $\lambda_j^* \geq 0$ for all $j \in [\mathsf{J}]$

These are *necessary conditions*. They are also *sufficient* when F is convex and h_1, \ldots, h_J are continuously differentiable convex functions.

29 / 45

Support vector machines (dual formulation)

Outline

1 Review of last lecture

2 Support vector machines (primal formulation)

3 A detour of Lagrangian duality

4 Support vector machines (dual formulation)

5 A bit about Quiz One

Support vector machines (dual formulation)

Writing down the Lagrangian

Recall the primal formulation

$$\min_{\boldsymbol{w}, b, \{\xi_n\}} \quad C \sum_n \xi_n + \frac{1}{2} \|\boldsymbol{w}\|_2^2$$
s.t.
$$1 - y_n(\boldsymbol{w}^{\mathrm{T}} \boldsymbol{\phi}(\boldsymbol{x}_n) + b) \leq \xi_n, \quad \forall \ n$$

$$\xi_n \geq 0, \quad \forall \ n$$

Lagrangian is

$$L(\boldsymbol{w}, b, \{\xi_n\}, \{\alpha_n\}, \{\lambda_n\}) = C \sum_n \xi_n + \frac{1}{2} \|\boldsymbol{w}\|_2^2 - \sum_n \lambda_n \xi_n$$
$$+ \sum_n \alpha_n \left(1 - y_n(\boldsymbol{w}^{\mathrm{T}} \boldsymbol{\phi}(\boldsymbol{x}_n) + b) - \xi_n\right)$$

where $\alpha_1, \ldots, \alpha_N \ge 0$ and $\lambda_1, \ldots, \lambda_N \ge 0$ are Lagrange multipliers.

Applying the stationarity condition

$$L = C \sum_{n} \xi_n + \frac{1}{2} \|\boldsymbol{w}\|_2^2 - \sum_{n} \lambda_n \xi_n + \sum_{n} \alpha_n \left(1 - y_n(\boldsymbol{w}^{\mathrm{T}} \boldsymbol{\phi}(\boldsymbol{x}_n) + b) - \xi_n\right)$$

 \exists primal and dual variables $w, b, \{\xi_n\}, \{\alpha_n\}, \{\lambda_n\}$ s.t. $\nabla_{w,b,\{\xi_n\}} L = 0$, which means

$$\frac{\partial L}{\partial \boldsymbol{w}} = \boldsymbol{w} - \sum_{n} y_{n} \alpha_{n} \boldsymbol{\phi}(\boldsymbol{x}_{n}) = \boldsymbol{0} \implies \boldsymbol{w} = \sum_{n} y_{n} \alpha_{n} \boldsymbol{\phi}(\boldsymbol{x}_{n})$$
$$\frac{\partial L}{\partial b} = -\sum_{n} \alpha_{n} y_{n} = 0 \quad \text{and} \quad \frac{\partial L}{\partial \xi_{n}} = C - \lambda_{n} - \alpha_{n} = 0, \quad \forall \ n$$

Rewrite the Lagrangian in terms of dual variables

Replacing w by $\sum_n y_n \alpha_n \phi(x_n)$ in the Lagrangian gives

33 / 45

Support vector machines (dual formulation)

The dual formulation

To find the dual solutions, it amounts to solving

$$\max_{\{\alpha_n\},\{\lambda_n\}} \sum_{n} \alpha_n - \frac{1}{2} \sum_{m,n} y_m y_n \alpha_m \alpha_n \phi(\boldsymbol{x}_m)^{\mathrm{T}} \phi(\boldsymbol{x}_n)$$

s.t.
$$\sum_{n} \alpha_n y_n = 0$$
$$C - \lambda_n - \alpha_n = 0, \ \alpha_n \ge 0, \ \lambda_n \ge 0, \ \forall \ n$$

Note the last three constraints can be written as $0 \le \alpha_n \le C$ for all n. So the final **dual formulation of SVM** is:

$$\begin{split} \max_{\{\alpha_n\}} & \sum_n \alpha_n - \frac{1}{2} \sum_{m,n} y_m y_n \alpha_m \alpha_n \boldsymbol{\phi}(\boldsymbol{x}_m)^{\mathrm{T}} \boldsymbol{\phi}(\boldsymbol{x}_n) \\ \text{s.t.} & \sum_n \alpha_n y_n = 0 \quad \text{and} \quad 0 \leq \alpha_n \leq C, \quad \forall \ n \end{split}$$

Kernelizing SVM

Support vector machines (dual formulation)

Now it is clear that with a **kernel function** k for the mapping ϕ , we can kernelize SVM as:

$$\max_{\{\alpha_n\}} \sum_{n} \alpha_n - \frac{1}{2} \sum_{m,n} y_m y_n \alpha_m \alpha_n k(\boldsymbol{x}_m, \boldsymbol{x}_n)$$

s.t.
$$\sum_{n} \alpha_n y_n = 0 \text{ and } 0 \le \alpha_n \le C, \quad \forall \ n$$

Again, no need to compute $\phi(x)$. It is a **quadratic program** and many efficient optimization algorithms exist.

Support vector machines (dual formulation)

Recover the primal solution

But how do we predict given the dual solution $\{\alpha_n^*\}$? Need to figure out the primal solution w^* and b^* .

Based on previous observation,

$$oldsymbol{w}^* = \sum_n lpha_n^* y_n oldsymbol{\phi}(oldsymbol{x}_n) = \sum_{n: lpha_n^* > 0} lpha_n^* y_n oldsymbol{\phi}(oldsymbol{x}_n)$$

A point with $\alpha_n^* > 0$ is called a "support vector". Hence the name SVM.

To identify b^* , we need to apply complementary slackness.

Applying complementary slackness

For all n we should have

$$\lambda_n^* \xi_n^* = 0, \quad \alpha_n^* \left(1 - \xi_n^* - y_n(\boldsymbol{w}^{*\mathrm{T}} \boldsymbol{\phi}(\boldsymbol{x}_n) + b^*) \right) = 0$$

For any support vector $\phi(x_n)$ with $0 < \alpha_n^* < C$, $\lambda_n^* = C - \alpha_n^* > 0$ holds.

- first condition implies $\xi_n^* = 0$.
- second condition implies $1 = y_n(\boldsymbol{w}^{*\mathrm{T}} \boldsymbol{\phi}(\boldsymbol{x}_n) + b^*)$ and thus

$$b^* = y_n - \boldsymbol{w}^{*\mathrm{T}} \boldsymbol{\phi}(\boldsymbol{x}_n) = y_n - \sum_m lpha_m^* y_m k(\boldsymbol{x}_m, \boldsymbol{x}_n)$$

Usually *average* over all n with $0 < \alpha_n^* < C$ to stabilize computation.

The prediction on a new point \boldsymbol{x} is therefore

$$\operatorname{SGN}\left(\boldsymbol{w}^{*\mathrm{T}}\boldsymbol{\phi}(\boldsymbol{x}) + b^{*}\right) = \operatorname{SGN}\left(\sum_{m} \alpha_{m}^{*} y_{m} k(\boldsymbol{x}_{m}, \boldsymbol{x}) + b^{*}\right)$$

37 / 45

Support vector machines (dual formulation)

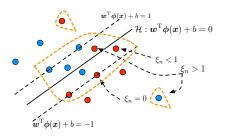
Geometric interpretation of support vectors

A support vector satisfies $\alpha_n^* \neq 0$ and

$$1 - \xi_n^* - y_n(\boldsymbol{w}^{*\mathrm{T}}\boldsymbol{\phi}(\boldsymbol{x}_n) + b^*) = 0$$

When

- $\xi_n^* = 0$, $y_n(\boldsymbol{w}^{*\mathrm{T}}\boldsymbol{\phi}(\boldsymbol{x}_n) + b^*) = 1$ and thus the point is $1/\|\boldsymbol{w}^*\|_2$ away from the hyperplane.
- ξ_n^{*} < 1, the point is classified correctly but does not satisfy the large margin constraint.
- $\xi_n^* > 1$, the point is misclassified.



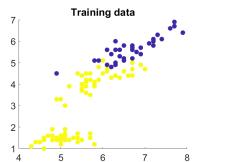
Support vectors (circled with the orange line) are *the only points that matter*!

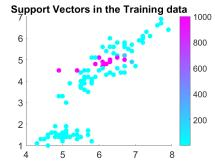
Support vector machines (dual formulation)

An example

One drawback of kernel method: **non-parametric**, need to keep all training points potentially

For SVM, very often #support vectors $\ll N$





Summary

SVM: max-margin linear classifier

Primal (equivalent to minimizing L2 regularized hinge loss):

$$\begin{split} \min_{\boldsymbol{w}, b, \{\xi_n\}} & C\sum_n \xi_n + \frac{1}{2} \|\boldsymbol{w}\|_2^2 \\ \text{s.t.} & 1 - y_n(\boldsymbol{w}^{\mathrm{T}} \boldsymbol{\phi}(\boldsymbol{x}_n) + b) \leq \xi_n, \quad \forall \ n \\ & \xi_n \geq 0, \quad \forall \ n \end{split}$$

Dual (kernelizable, reveals what training points are support vectors):

$$\max_{\{\alpha_n\}} \sum_{n} \alpha_n - \frac{1}{2} \sum_{m,n} y_m y_n \alpha_m \alpha_n \boldsymbol{\phi}(\boldsymbol{x}_m)^{\mathrm{T}} \boldsymbol{\phi}(\boldsymbol{x}_n)$$

s.t.
$$\sum_{n} \alpha_n y_n = 0 \text{ and } 0 \le \alpha_n \le C, \quad \forall \ n$$

41 / 45

A bit about Quiz One Coverage Outline Coverage I Review of last lecture Will provid 2 Support vector machines (primal formulation) Five prob 3 A detour of Lagrangian duality • (1)

4 Support vector machines (dual formulation)

5 A bit about Quiz One

Summary

Typical steps of applying Lagrangian duality

- start with a primal problem
- write down the Lagrangian (one dual variable per constraint)
- apply KKT conditions to find the connections between primal and dual solutions
- eliminate primal variables and arrive at the dual formulation
- maximize the Lagrangian with respect to dual variables
- recover the primal solutions from the dual solutions

	A bit about Quiz One
Co	overage of Quiz 1
	overage: mostly Lec 1-6, some multiple-choice questions from Lec 7. ill provide necessary formulas.
Fiv	ve problems in total
	 one problem of 15 multiple-choice multiple-answer questions
	 0.5 point for selecting (not selecting) each correct (incorrect) answer "which of the following <u>is</u> correct?" <i>does not imply one correct answer</i>
	 four other homework-like problems, each has a couple sub-problems
	 linear regression, linear classifiers, backpropagation, kernel, SVM

Tips: expect to see variants of questions from discussion/homework

A bit about Quiz One

Sample Quizzes

Two samples from 2021 and 2024 (available on course website):

- 2021 is slightly harder (especially Problem 5) and some formulas are not provided, because it was open-book/internet (due to covid)
- will work on **Problems 1 and 3(c-e) from 2021** now, and discuss solutions
- work on the rest in your own time, will keep discussing and release all solutions next week.